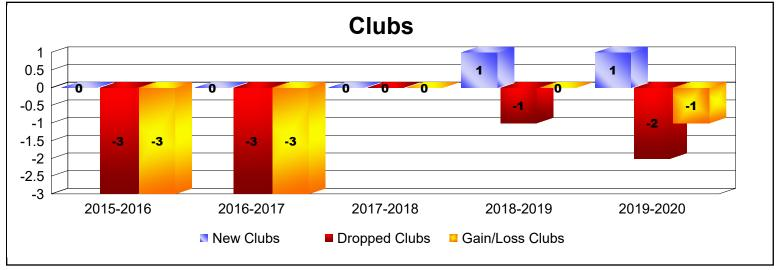
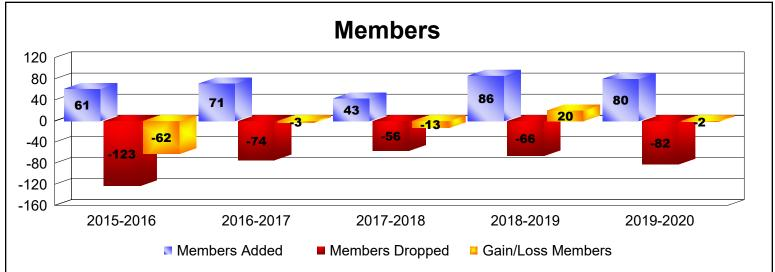
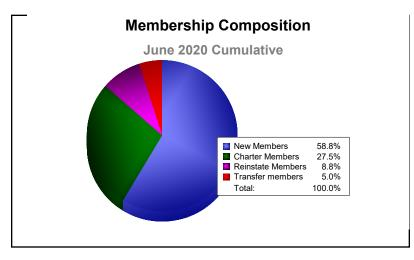
District J 2

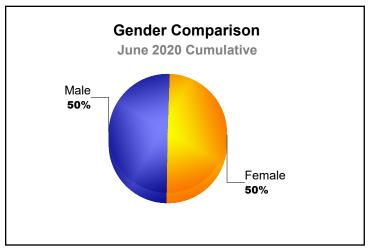
As of June 2020 Cumulative

Year	New Clubs	Dropped Clubs	Gain/ Loss Clubs	New Members	Charter Members	Reinstate Members	Transfer Members	Total Member Added	Total Members Dropped	Gain/ Loss Members
2015-2016	0	-3	-3	50	0	9	2	61	-123	-62
2016-2017	0	-3	-3	66	1	1	3	71	-74	-3
2017-2018	0	0	0	38	1	3	1	43	-56	-13
2018-2019	1	-1	0	62	22	2	0	86	-66	20
2019-2020	1	-2	-1	47	22	7	4	80	-82	-2
Average	0	-2	-1	53	9	4	2	68	-80	-12









MBR0065 Page 1 of 1 7/7/2020 3:47:02AM